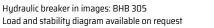
BROKK 200⁺

Weighing in at a mere 2.1 tons, the new generation Brokk 200⁺ offers unmatched reliability and endurance thanks to Brokk's latest innovation, Brokk SmartPower+. With added smart sensors and a sophisticated two-way communication system relaying updates in real-time, the Brokk 200⁺ provides added intelligence and unmatched power. The newest generation Brokk 200⁺ defies its size by accommodating heavier attachments to outperform any competition. Whether paired with the powerhouse BHB 305 breaker or the impressive Darda CC480 concrete crusher, the Brokk 200⁺ stands unrivaled. This compact machine seamlessly blends immense strength with impressive reach.

- > Increase in uptime and more power over time
- > Smart sensors and a sophisticated two-way communication system
- > Tilted joysticks and ergonomic control box weighing less than 3kg

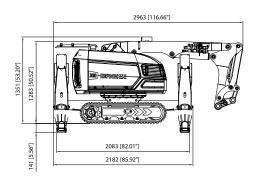
200 BROKK

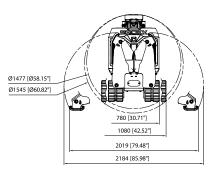
- > Unleashes impressive demolition power
- > Remarkably small footprint given its power and reach
- > Employs a 27.5 kW Brokk SmartPower+ electrical system
- > Engineered for heavy, high-performance attachments





| TECHNICAL DATA | |
|---------------------------------------|---------------------------|
| Slewing speed | 10 sec/360° |
| Transport speed, max. | 2.1 km/h; 1.3 mph |
| Climbing inclination, max. | 30° |
| Hydraulic system capacity | 85 l; 22.5 US gal |
| Pump type | Variable load-sensing |
| System pressure | 18 MPa; 2611 psi |
| Increased pressure to attachment | 23 MPa; 3336 psi |
| Pump flow 50 Hz | 85 l/min; 22.5 US gal/min |
| 60 Hz | 102 l/min; 27 US gal/min |
| Power technology | SmartPower+ |
| Electric motor type | ABB |
| Power* | 27.5 kW |
| Recommended fuse size* | 63 A |
| Starting device | Soft start/Direct start |
| Control unit | Portable |
| Signal code | Digital |
| Transfer | Professional radio/Cable |
| Range, radio | Up to 300 m |
| Machine weight** | 2100 kg; 4630 lbs |
| Recommended attachment weight | 350 kg; 772 lbs |
| Sound power level L _{WA} *** | 87 dB(A) |

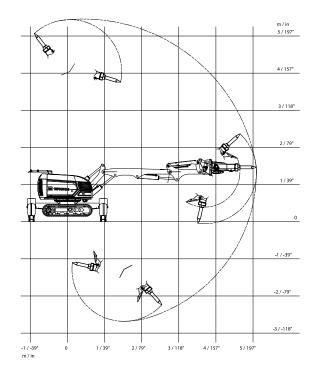




*Valid for 400 V/50 Hz and 440 V/60 Hz **Excluding options and attachment ***Measured according to directive 2000/14/EC, excl. attachment

| OPTIONS |
|--|
| Extra cylinder protection |
| Rubber caterpillar tracks |
| Steel caterpillar tracks |
| Heat resistant hoses |
| Forced draft cooling for machine |
| Forced draft cooling for breaker |
| Steel pads |
| Atomized water mist |
| Air flushing for breaker |
| Water spray for breaker |
| Extra hydraulic function |
| Drainage hose |
| CAN cable connection |
| Counterweight |
| Lifting eyes (regular lifting points are standard) |
| Motion warning |





Tolerances for technical data may vary